Series BEV9B Ball Valve

Two-Piece Ball Valve, Full Port Sizes 1/2" ~ 2 "



The SVF Series BEV9B valves are designed for superior performance in general purpose, plant-wide applications. The direct-mount feature reduces the size and weight of traditional automated valves. BEV9B series features stem seal glands that can be adjusted on actuated valves without removing the actuator.

SERIES BEV9B DESIGN FEATURES

- Designed & built for economical performance
- ✓ Pressure rated for 1,000 WOG
- Full Port flow path for maximum flow
- ✓ Anti-Static stem device standard
- Built-In ISO 5211 direct mounting pad for easy automation
- End connections include SE (Screwed Ends, FNPT)
- Blowout proof stem adds safety & reliability
- ✓ Adjustable stem seal gland
- Chevron (V-Ring) stem seals assures low friction and leak tight performance

MATERIALS OF CONSTRUCTION

ITEM	DESCRIPTION	MATERIALS SPECIFICATIONS			
1	Body	316 Stainless Steel (ASTM A351 CF8M)			
2	End Connector	316 Stainless Steel (ASTM A351 CF8M)			
3	Ball	316 Stainless Steel (ASTM A351 CF8M)			
4	Stem	316 Stainless Steel (ASTM A276)			
5	Seat	PTFE			
6	Body Seal PTFE				
7	Stem Seal	PTFE			



BEV9B SERIES FOR AUTOMATION

BEV9B valves feature direct mounting for pneumatic or electric automation. This feature reduces the cost and additional size and weight of valves requiring a mounting adapter kit.

What do you need today?™



Series BEV9B Ball Valve

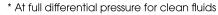
Two-Piece Ball Valve, Full Port Sizes 1/2" ~ 2 "

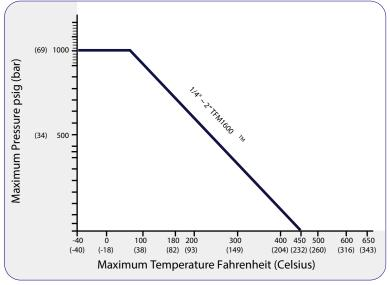


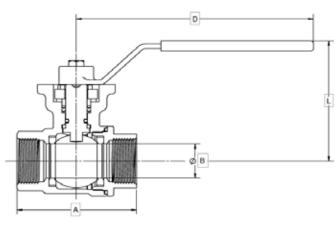
DIMENSIONS, WEIGHT, C V, TORQUE

Size	А		В		D		L		Weight		Cv	Torque* PTFE	
	in.	mm	in.	mm	in.	mm	in.	mm	lbs	kg		in-lbf	Nm
1/2″	2.28	58	0.59	15	4.92	125	2.91	74	1.0	0.45	10	44	5
3/4"	2.63	67	0.78	20	4.92	125	3.07	78	1.3	0.59	25	62	7
1"	3.07	78	0.98	25	6.10	155	3.5	89	2.0	0.91	35	112	13
1-1/2"	4.09	104	1.5	38	7.40	1.88	4.33	110	4.7	2.13	80	278	32
2"	4.96	126	1.97	50	7.4	188	4.64	118	6.9	3.13	110	322	37

BEV9B - PRESSURE/TEMPERATURE CHART







Class 300

Note: Maximum pressure & temperature is limited to the seat material rating

Series BEV9B Ball Valve

Two-Piece Ball Valve, Full Port Sizes 1/2" ~ 2 "



How To Order Guide (Columns 1 thru 11)

1	2	3	4	5	6
SERIES	BODY	ENDS	BALL	STEM	SEAT MATERIAL
BEV9B	6 = 316 Stainless Steel	T = PTFE			
	ASTM A351 CF8M	ASTM A351 CF8M	ASTM A351 CF8M	ASTM A276	

7	8	9	10	11
BODY SEAL	END CONNECTIONS	VALVE SIZE	OPTIONS	SPECIAL SERVICES
BODY SEAL T = PTFE	SEO = Threaded Ends (FNPT)	VALVE SIZE 005 = 1/2" 007 = 3/4" 010 = 1" 015 = 1-1/2" 020 = 2"	OPTIONS 00 = None	SPECIAL SERVICES 00 = None

Order Example: (BEV9B6666TTSE00050000) The Part Number will contain 21 digits.

